

Overview of GACRC Resources and the CSP compute nodes

Georgia Advanced Computing Resource Center (GACRC)

Enterprise Information Technology Services (EITS)

The University of Georgia



Outline

- > What is GACRC?
- Overview of Sapelo2 hardware
- Overview of CSP compute nodes
- Overview of Sapelo2 software
- > Transferring Files using Globus
- Open OnDemand
- Consulting and Support
- Documentation




What is GACRC?

- ➤ A high-performance computing (HPC) center at UGA
- >A partnership between the Offices of the VP for Information Technology and for Research
- ➤ Provide to the UGA research and education community an advanced computing environment:
 - Computing hardware, storage, and networking infrastructure
 - Large collection of math libraries, scientific, and engineering applications
 - Consulting and training services
- ➤ Sapelo2 (main cluster, for research use)
- ➤ Teaching cluster (for instructional use, includes 2 A30 GPU nodes for Franklin College)
- ➤ Buy-in program (faculty contribute nodes to Sapelo2)

Wiki: http://wiki.gacrc.uga.edu Web Site: http://gacrc.uga.edu



Computing clusters at Boyd Data Center





Accounts and Access

➤ UGA faculty (PIs) can register a lab and request accounts for group members.

Step 1: Lab registration by PI:

https://uga.teamdynamix.com/TDClient/2060/Portal/Requests/ServiceDet?ID=25846

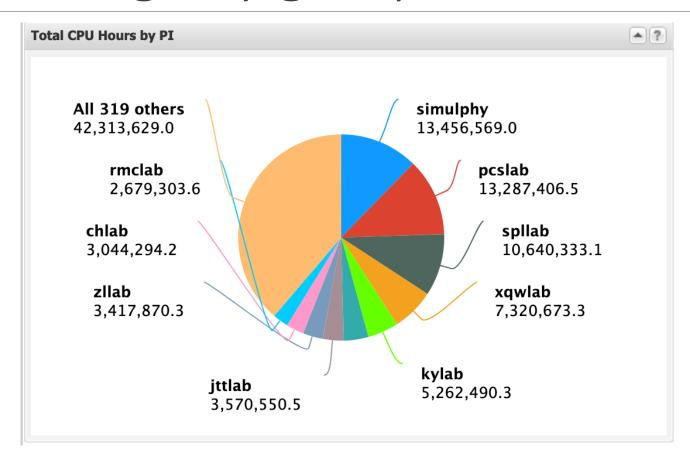
Step 2: PI requests user accounts:

https://uga.teamdynamix.com/TDClient/2060/Portal/Requests/ServiceDet?ID=25839

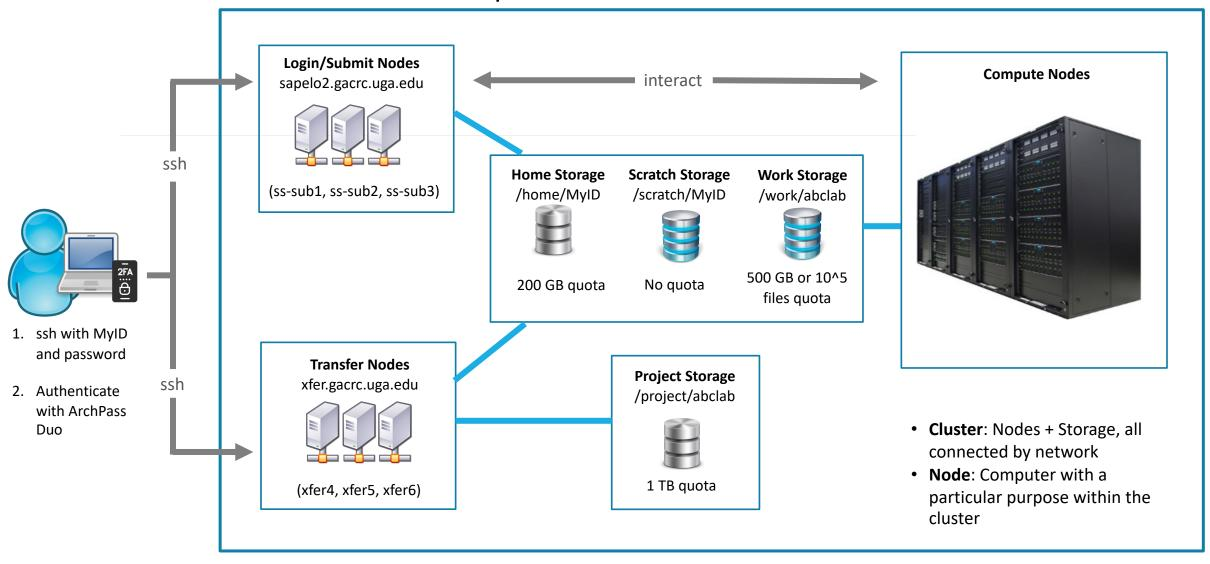
- ➤ User accounts provided using UGA MyID.
- ➤ Connection to the cluster via SSH on Linux/Mac OS X, PuTTY on Windows.
- ➤ Authenticate with UGA MyID password and Archpass Duo.
- > From off campus, connect to the UGA VPN first.

https://wiki.gacrc.uga.edu/wiki/Connecting

Sapelo2 usage by group (7/31/23 to 7/31/24)



Sapelo2 Cluster Overview



Note: You need to connect to the UGA network using VPN when accessing from outside of the UGA main campus.

UGA VPN: https://eits.uga.edu/access and security/infosec/tools/vpn/



Sapelo2 – Computing Hardware

- > Resources available to all users (summary on next slide)
- Regular memory nodes: 32 to 128 cores/node, 2GB to 6GB/core
- High memory nodes: 512GB, 1TB, 2TB, or 3TB/node
- GPU nodes: NVIDIA A100, P100 devices (coming soon: 12 quad H100; 12 quad L4 nodes)
- Number of CPU cores: ~ 33,400
- **>** Buy-in nodes
- Various configurations, including GPU nodes.
- Number of CPU cores: ~ 10,300
- ➤ Total number of CPU cores: ~ 43,700

Processor Type	Cores/Node	RAM/node (GB)	# Nodes	GPU Cards/Node	
AMD EPYC Genoa	128	760	4	-	
AMD EPYC Milan	128	512	120	-	
AMD EPYC Milan	64	256	4	-	Regular
AMD EPYC Rome	64	128	120	-	Nodes
AMD EPYC Naples	32	128	52	-	
Intel Xeon Skylake	32	192	42	-	
AMD EPYC Genoa	48	3000	3	-	
AMD EPYC Milan	128	1000	2	-	
AMD EPYC Milan	32	1000	12	-	
AMD EPYC Rome	32	2000	2	-	High-Memory Nodes
AMD EPYC Naples	64	1000	2	-	Nodes
AMD EPYC Naples	32	512	18	-	
Intel Xeox Broadwell	28	1000	4	-	
AMD EPYC Milan	64	1000	14	4 NVIDIA A100	_
Intel Xeon Skylake	32	192	2	1 NVIDIA P100	GPU Nodes



Sapelo2 – CSP Compute Nodes

> Pool of nodes

- ra1-8: 52 cores, 256GB RAM, Intel Icelake, local drive with 890GB of space
- ra1-9: 40 cores, 192GB RAM, Intel CascadeLake, local drive with 890GB of space
- ra1-10: 36 cores, 256GB RAM, Intel CascadeLake, local drive with 440GB of space
- ra1-11: 24 cores, 256GB RAM, Intel Skylake, local drive with 930GB of space
- ra1-12: 36 cores, 256GB RAM, Intel Skylake, local drive with 930GB of space
- > Partition name
- csp_p (maximum walltime limit of 30 days, can be extended)
- > Available to all CSP members



Sapelo2 – Storage and Cluster Network

- ➤ Storage to support projects that use the computing cluster only.
- •ZFS storage: home directory /home (200GB/user quota, no purge, backup)
- •DDN Lustre storage device:

```
/scratch (no quota, 30-day purge, no backup)
/work (500GB and 500k file/group quota, no purge, no backup)
```

- •ZFS JBOD: /project (1TB/group, no purge, backup)
- Local hard drive (SSD, NVMe) on compute nodes: /Iscratch (~890GB)
- ➤ Internodal and compute node to Lustre network:
- EDR Infiniband (100 Gb/s bandwidth)



Sapelo2 – Software

- ➤ 64-bit Linux OS (Rocky 8.8).
- >Slurm queueing system to submit jobs to the compute nodes (e.g. sbatch, squeue, sacct).
- ➤ Over 1500 environment modules, conda environments, Singularity containers.
- ➤ Cannot run applications that need Windows OS.
- ➤ Cannot run Docker containers, convert to Singularity (Apptainer) containers.
- ➤ Very limited number of commercial software (e.g. MATLAB, Amber, Gaussian), some limited to a few groups that purchased licenses (e.g. SAS, Stata, Ansys, Schrodinger).

Software Environment



https://wiki.gacrc.uga.edu/wiki/Software

- ➤ Software loaded via environment modules (Lmod).
- Compilers (C/C++, Fortran): GCC, Intel, PGI
- MPI Libraries: OpenMPI, Intel MPI, MVAPICH
- Math Libraries: Intel MKL, GSL, OpenBLAS, LAPACK, FFTW, etc.
- GPU Tools: NVIDIA CUDA Toolkit, cuDNN, NVHPC
- High-Level Languages: Python, Perl, R, Julia, Java
- Plotting: gnuplot, xmgrace, matplotlib, ParaView, etc.
- Other Programming/Visualization Tools: MATLAB, Mathematica
- Machine Learning and Deep Learning Tools: scikit-learn, Tensorflow, Keras, PyTorch, etc.
- Applications for Bioinformatics, Chemistry, Physics, Engineering, etc.



Transferring Files

- ➤ UGA has a subscription for Globus, a high-performance data-transfer platform that allows you to perform and/or automate:
 - Transfer data from your local machine to GACRC resources.
 - Transfer data between file systems on Sapelo2.
 - Data transfers between servers in your group or a server and your laptop.
 - Sharing data with researchers at UGA and at other institutions.
 - Automate data backup.

https://wiki.gacrc.uga.edu/wiki/Globus

https://kaltura.uga.edu/media/t/1 vlprwoc7/176125031

➤ Other file transfer programs are available: scp, FileZilla, WinSCP

https://wiki.gacrc.uga.edu/wiki/Transferring_Files



Open OnDemand

➤ Alternative way to access Sapelo2, connecting from a browser.

URL: https://ondemand.gacrc.uga.edu

➤ Provides a graphical desktop on the cluster Graphical applications can be utilized on the cluster far more easily and smoothly than using X11 forwarding.

- ➤ Interactive applications (MATLAB, Rstudio, ParaView, Jupyter notebook, VSCode, etc)
- Sessions are not lost when network connection is interrupted or local computer is shutdown. Can start a session from a browser on one computer, and connect to it from a browser on another computer.

https://wiki.gacrc.uga.edu/wiki/OnDemand

https://kaltura.uga.edu/media/t/1_u9d1xrpp/176125031



Consulting and Support

- ➤ Install and update software per user request.
- ➤ Troubleshoot programs, jobs, and workflows.
- ➤ Help users optimize their code.
- ➤ Help users implement or automate pipelines.
- > Provide user training (Linux, Sapelo2 new user, virtual environment, etc.).
- ➤ Assistance with grant proposal preparation, where GACRC resources are used.

https://gacrc.uga.edu/about/how_we_help_researchers.php



Documentation and Contact

Wiki: http://wiki.gacrc.uga.edu

Web Site: http://gacrc.uga.edu

Help: https://help.gacrc.uga.edu

Videos: https://kaltura.uga.edu/channel/GACRC/176125031

Offices: GACRC staff are located in the Computing Services Building (formerly called Statistics Building), rooms 101 to 108.

Office Hours (in person and via Zoom)

Thank you!